



Writing practice.




Stars awarded : 💢 💥 💥 💥

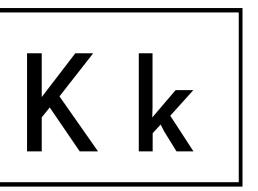




Blend the sounds and read the words. Tick the box if you get it right.



Stars awarded : \checkmark







Stars awarded: 💢 💥 💥 💥

Name : _____

Beyond Worksheets

Date :_____

Dictation

1. _____

2. _____

3. _____

4. _____

s i t a p n
c k

Stars awarded : 太 太 太 太



Worksheet Instructions

STEPS	DOC	INSTRUCTIONS
1	SET 1	Introduce the / k / sound using a few sentences and lots of
	PG24	pictures. Some examples below. Pay close attention to the / k /
		words.
		Example: The kitten climbed onto the table and knocked over the
		kettle. Then the kitten slipped on the water and knocked over the
		bottle of ketchup.
2		
_		Show pictures of things starting with "k" eg kettle & kitten.
3		Writing practice. Trace over dotted lines.
		Willing practice. Trace over doffed lines.
4		Stars awarded. Colour in the number of stars according to how
		the child performed in the worksheet :
		,
		* Colour within the lines
		* Able to follow the dotted lines.
5	PG25	Blend the sounds and read the words. Tick the box if you get it
		riaht.
6		Tick and colour the pictures that have the / k / sound.
		Answers: key, kettle, shark.
7		Stars awarded. Colour in the number of stars according to how
		_
		the child performed in the worksheet :
		* Colour within the lines
		* Able to identify the sounds in the pictures
		* Able to remember the sound
8	PG26	Trace over the / k / sounds.
9		Stars awarded. Colour in the number of stars according to how
		the child performed in the worksheet :
		* Able to follow the dotted lines



Worksheet Instructions

STEPS	DOC	INSTRU <i>C</i> TIONS
10	PG27	Dictation. Read the following words slowly :
		1. kin 2. kit 3. skin 4. skip
		Use the sounds below to help the child identify the first, last and
		middle sound.
11		Stars awarded. Colour in the number of stars according to how
		the child performed in the worksheet :
		* Able to identify all the sounds in the words
		* Able to write the alphabets neatly